

Innovative Power Engineering at its best!

# RECLOSER FOR OVERHEAD LINES

## ACR OVERHEAD LINES RECLOSER SERIES FOR DIFFERENT VOLTAGE CLASSES:

- ACR120 series for 6/15kV;
- ACR240 series for 22/27kV;
- ACR405 series for 33/40kV;

## ABOUT US

Hughes Power System is a Swedish manufacturer of environmentally friendly equipment for electrification and automation of mass transport and electrical distribution systems. Very high quality standards together with innovative approach result in an advanced range of products, aiming to improve network quality by minimizing the number and duration of faults.

Our product portfolio includes:

- Reclosers
- Vacuum interrupter switches
- Disconnectors
- Motor drives
- Voltage transformers
- D/C power supplies

With its more than 30 years expertise in research, development, manufacturing, marketing and sales the company operates in many countries though cooperation with local partners. As we move towards our goal of being a world class advanced technological company in electrical utility products, we guarantee our commitment to the well known Swedish standards of reliability, safety and quality.

The majority of Hughes Power System's products are designed and built in Sweden.





## GENERAL DESCRIPTION



#### WHAT IS A RECLOSER

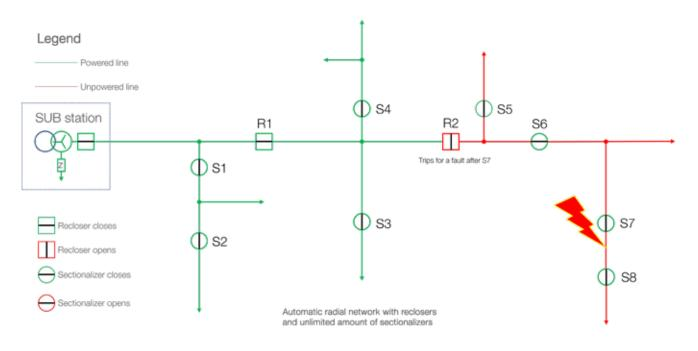
Hughes ACR overhead line recloser is a control system, including a vacuum circuit breaker and a recloser control cabinet.

ACR series of recloser is designed for use on overhead distribution lines, in distribution substation applications and as an advanced Smart Grid buil- ding block.

The products are built to remain in operation for more than 30 years without major maintenance due to the highest quality materials used in its construction.

#### **OPERATION PRINCIPLE**

- A recloser has almost the same function as a substation breaker. One of the differences is that a recloser can automatically change its settings due to the power flow.
- When a fault is sensed by the recloser's current transformer and voltage sensors, the recloser trips after its first parameter setup. It recloses again after a pre-programmed time and tests if the fault is still remaining. When the recloser closes after the initial trip, a reset timer starts. If the fault occurs within the reset time, the recloser counts it as the same fault and trips after its second reclosing sequence. If the fault occurs again after the reset time, the recloser goes into lockout after its pre-programmed reclosing cycles.
- Below is Hughes recommended placement of reclosers and time voltage sectionalizers in a radial network.



#### ACR RECLOSER SERIES

- ACR120 series for 6/15kV;
- ACR240 series for 22/27kV;
- ACR405 series for 33/40kV;

## ACR120 RECLOSER SERIES MODEL RANGE

- ACR120 model has the OVX120 (1) vacuum circuit breaker equipped with 12kV bushings, builtin disconnector and voltage sensors on the load side;
- ACR121 model has the OVX121 (2) vacuum circuit breaker equipped with extra insulated 27kV bushings and with 1 or 2 sets of voltage sensors on feed and/or load side;



## ACR405 RECLOSER SERIES MODEL RANGE

 ACR405 model has the OVX405 (5) vacuum circuit breaker equipped with ABB VG10 2000A/ 20kA 40.5kV vacuum interrupter, and voltage sensors on the load side;



## ACR240 RECLOSER SERIES MODEL RANGE

- ACR240 model has the OVX240 (3) vacuum circuit breaker equipped with 24kV bushings, built-in disconnector and voltage sensors on the load side;
- ACR241 model has the OVX241 (4) vacuum circuit breaker equipped with 27kV bushings and with 1 or 2 sets of voltage sensors on feed and/or load side;






## GENERAL DESCRIPTION ACR120/121 RECLOSER SET INCLUDES

- The OVX120 (1) or OVX121 (2) vacuum circuit breaker (compulsory);
- FTU (3) recloser control cabinet (compulsory);
- Interconnecting cable (4) (compulsory);
- Built in components (optional);
- Additional accessories (5) (optional);



## ACR240 RECLOSER SET INCLUDES

- The **OVX240** (1) vacuum circuit breaker (compulsory);
- FTU (2) recloser control cabinet (compulsory);
- Interconnecting cable (3) (compulsory);
- Built in components (optional);
- Additional accessories (4) (optional);













## ACR241 RECLOSER SET INCLUDES

- The **OVX241** (1) vacuum circuit breaker (compulsory);
- FTU (2) recloser control cabinet (compulsory);
- Interconnecting cable (3) (compulsory);
- Built in components (optional);
- Additional accessories (4) (optional);









## ACR405 RECLOSER SET INCLUDES

- The **OVX405** (1) vacuum circuit breaker (compulsory);
- FTU (2) recloser control cabinet (compulsory);
- Interconnecting cable (3) (compulsory);
- Built in components (optional);
- Additional accessories (4) (optional);












## VACUUM CIRCUIT BREAKER

### OVX VACUUM CIRCUIT BREAKER COMPONENTS AND ADVANTAGES

Hughes **OVX** series of vacuum circuit breaker has the following components and advantages:

- Low maintenance. Hughes reclosers are built to remain in operation for more than 30 years without major maintenance due to the highest quality materials used in its construction;
- Live tank construction (1) completely eliminates the occurrence of internal arc faults and the risk of explosion or destruction inside the recloser switch tank. That makes it repairable in case one of the poles is damaged. It provides improved cooling of the vacuum interrupters due to unhindered air circulation. It has the increased creepage distance that allows the use of reclosers in an environment with a 4th degree of atmospheric pollution and cleaning of insulation without dismantling;
- Long operational life time. Up to 20,000 interruptions (one of the longest operating life on today's market) of the well proven vacuum circuit breaker;
- **Solid epoxy insulation** of bushings (2) and insulators is environmentally friendly, does not contain harmful SF6 gas or oil;
- Highest quality stainless steel (3) is used for most of the parts to minimize electrochemical corrosion. The
  use of stainless steel in accordance with DIN50049 / 3.1B, thanks to its non-magnetic properties, completely
  eliminates the occurrence of any kind of corrosion, including electrochemical corrosion over the entire life of the
  recloser;
- Vacuum interrupter bottles (1) can handle up to 20kA faults for 3s guarantee long term problem free operation in networks with many high current faults;



- **Electrical circuit** (4) made of high-grade copper;
- **Spring stored energy operating mechanism** (5) provides turning On and Off the switch module even in the complete absence of power supply (voltage transformer malfunction, full battery discharge);
- **Manual charging** (6) of the spring mechanism as well as switch operation On and Off are possible with the help of maneuvering arms located on a switch body. The spring capacity is enough for the full reclosing cycle (Off On Off);

#### OPTIONAL COMPONENTS

- **Core balance current transformer** (7) measures and detects extreme low earth currents and is suitable for all networks with isolated neutral point. This solution gives a secure detection of extreme low earth currents as the CCT unit combines all three phases in one winding;
- **Phase current transformers** (8). The OVX can be fitted with a combination of none, two or three phase current transformers with different winding ratio and with multiple tapings and with built in voltage sensors;
- Earth switch (9) is synchronized with the vacuum interrupter and cannot be closed when the vacuum interrupter is closed;
- **Disconnector switch** (9) gives visible open points of all three phases for extra safety. The disconnector is synchronized with the vacuum interrupter and cannot be open or closed when the vacuum interrupter is closed;



OVX120 vacuum circuit breaker, side view



OVX120 vacuum circuit breaker, front view



## VACUUM CIRCUIT BREAKER

## THE OVX120/240 VACUUM CIRCUIT BREAKER COMPONENTS

- 12/24kV bushings (1) of epoxy with silicone surface;
- Integrated and synchronized disconnector (2) with visible open points on all 3-phases;
- Integrated 3x phase current transformers (3) with built-in voltage sensors on load side;
- High current vacuum breaker element (1), AMF type for 630 or 1250A continuous line load and 20kA fault current in 3 sec
- Attachment points (4) for down pole mounted disconnector operation handle;
- Frame (5) made of 5 and 4mm stainless steel to eliminate electrochemical corrosion;
- Electrical circuit (6) made of high grade copper;
- Manual maneuvering (7) of both vacuum interrupter and disconnector;
- Spring stored energy operating mechanism (8);

#### OPTIONAL COMPONENTS:

 Integrated 1x core balance CT (9) for detecting low earth faults;







OVX240 vacuum circuit breaker, front view



OVX240 vacuum circuit breaker, side view


## THE OVX121/241 VACUUM CIRCUIT BREAKER COMPONENTS

- Extra insulation with 27kV bushings (1) of epoxy with silicone surface with built-in voltage sensors on feed side;
- Integrated 3x phase current transformers (2);
- High current vacuum breaker element (3), AMF type for 630 or 1250A continuous line load and 20kA fault current in 3 sec;
- Frame (4) made of 5 and 4mm stainless steel to eliminate electrochemical corrosion;
- Electrical circuit (5) made of high grade copper;
- Manual maneuvering (6) of vacuum interrupter;
- Spring stored energy operating mechanism (7);

#### OPTIONAL COMPONENTS:

- Integrated 1x core balance CT (8) for detecting low earth faults;
- Voltage sensors on load side;





## THE OVX405 VACUUM CIRCUIT BREAKER COMPONENTS

- ABB VG10 2000A/20kA 40.5kV vacuum interrupter (1);
- Integrated 3x phase current transformers (2);
- Integrated voltage sensors on load side (3);
- High current vacuum breaker element (1), RMF type for 1200 A continuous line load and 16 kA fault current in 3 sec;
- Frame (4) made of 5 and 4mm stainless steel to eliminate electrochemical corrosion;
- Electrical circuit (5) made of high grade copper;
- IP67 Control cable contact (6);
- Manual maneuvering (7) of vacuum interrupter;
- Spring stored energy operating mechanism (8);

:II(d:13

POWER SYSTEM

## RECLOSER CONTROL CABINET

## FTU RECLOSER CONTROL CABINET COMPONENTS AND ADVANTAGES

Hughes VXR series of kiosk reclosers uses **FTU** recloser control cabinet with the following advantages:

- Low maintenance. Hughes products are built to remain in operation for more than 30 years without major maintenance due to the highest quality materials used in the construction;
- **External cabinet** (1) of highest quality stainless steel. The use of stainless steel in accordance with DIN50049/ 3.1B, thanks to its non-magnetic properties, completely eliminates the occurrence of any kind of corrosion, including electrochemical corrosion over the entire life of the recloser cabinet;
- **Special double roof** (2) prevents water / snow accumulation and protects the internal parts from overheating in hot climates;
- Padlock facility handle (3) protects from unauthorized access.
- **Protection lips from rain water** (4);
- Connector for antenna remote control (5);
- **IP67 connector** for switch head remote control (6);
- **Door alarm switch** (7) activates when the door is opened and sends the signal to the SCADA system. This feature notifies about access to the cabinet;
- Advanced protection relay (8). The FTUR200 relay is fitted with multiple microprocessors and digital signalling processors for high end performance. On top of the protection functionality, the FTU unit has also built-in RTU functionality for easy SCADA integration. Protection relay is available in English and Spanish languages.
- **Inventive climate system** (9) for long term reliability. The lower louvers have a combination of a polymeric fine filter and a PTC thermoelement, which creates a moving air stream to the upper louvers. This air stream always evens out the day and night effect. The bottom of the cabinet has 5 drainage holes with micro filter preventing water gathering in case of any condensation;
- Inventive protection system from water ingress via the outgoing drive shaft;





Hughes FTU recloser control cabinet has the following components:

- **FTUR200** (1) protection relay;
- Standard lead acid AGM type battery (2) 2 x 12
   V 20 AH;
- Temperature compensated battery charger (UPS) (3);
- **Disconnectable terminal blocks** (4) for easy test of functions;
- Internal ventilation system (5) with special filter;
- Heating system (6) to prevent condensation and to give the electronics a long life and a good working environment;

#### OPTIONAL COMPONENTS:

- Lightning protection for the antenna gland;
- Li-Ion batteries for high temperature climate zones, 2 x 12.8 V 20 AH;
- Input power (110 or 230V) surge arresters;
- Communication unit option A: GIO-100
   GSM/4G/LAN Router with IEC60870-5-104 signalling protocol and IPSec encryption and IP filtering;
- Communication unit option B: GIO-200
   GSM/4G/LAN Router with IEC60870-5-104 signalling protocol and IPSec and Open VPN encryption and IP filtering;







GIO-100



Li-lon battery



Lighting protection for antenna



## PROTECTION RELAY

#### HUGHES FTUR200 PROTECTION RELAY KEY FEATURES

The **FTUR200** model of protection relay supplies the intelligence to the network and handles the network protection and in many cases even the RTU functionality. The protective relay senses the faults, assists the vacuum circuit breaker module in a recloser to clear the fault on the line. Panel is available in English, Spanish and other languages.


- Integrated multi-functions on new microprocessor based platform Fault detection & Protection, Metering, Control, Status monitoring, Power quality monitoring;
- Directional protection, Negative sequence protection, SEF and lots of built-in over-current protection curves including IEC, ANSI/IEEE, Recloser curves and customized curves;
- Distance to fault function;
- 4 setting groups and automatic setting group change function;
- 4 quadrants energy metering & load profiling;
- Multi-port, multi-protocol communication support (DNP3.0, DNP3.0 over TCP/IP, IEC60870-5-101/104), modem control & dial-up function for SCADA;
- DNP3.0 subset level 3 with information index mapping & class assignment;
- Built-in **Protocol monitor** for integrating FTU with SCADA system;
- Built-in Fault simulator with multiple sequences;
- Large size memory for load profiling, event and fault recording. Available Disturbance waveforms with COM-TRADE format;
- Configurable digital inputs and outputs;
- Intelligent power supply & battery charger with built-in self-diagnosis & test function;



### HUGHES FTUR200 PROTECTION RELAY FRONT PANEL

The **FTUR200** protection relay front panel has the following components:

- Information display (1);
- Menu buttons block (2) with the function to select different menus and levels;
- Remote communication indicators block (3) displaying communication activities;
- Fault indicators block (4) with fault indicators in phases, under voltage etc;
- Reclosing functions enabling buttons block (5) with the function to turn on and off reclosing function;
- Local/Remote button (6) with the function to switch between local and remote control of the recloser;
- Select button (7) is a switch operation button with function Select before execute;
- **Open button** (8) with the function to open the OVX vacuum circuit breaker;
- Close button (9) with the function to close the OVX vacuum circuit breaker;
- SEF Enable button (5) with the function to turn On and Off Sensitive Earth Fault detection;
- Battery and Lamp test buttons (11) with the function to test all LED's and the battery function;
- Local programming socket (12) is for the local programming via a USB or RS-232 cable;
- Power supply indicators (13) informing that the line has lost the power;





## PROTECTION RELAY

### HUGHES FTUR200 PROTECTION RELAY KEY FUNCTIONS

#### Control functions:

4 contacts output, 2 high-speed outputs:

- Open (Trip), Close, Spares;
- Configurable : Name, Pulse width Features;
- External Trip inputs;

Switch Control:

- Operator place: Remote, Local (Front Panel/PC Tool);
- Interlocks: Control Lock, Mechanical Lock, Current Switch status;
- Close interlock conditions (Selective): Live load, Phase sync. fail;

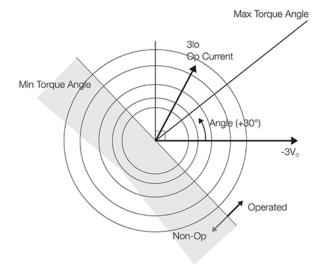
SBE (Select Before Execute):

- Secure switch operation;
- SBE timeout (settable);

#### Auto reclosing:

- Recloser On/Off;
- Protection On/Off;
- Ground protection On/Off;
- SEF protection On/Off;

Battery Test, Reset Indicators



Phasor diagram of SEF

#### Protection functions:

- 3-stage over current protection (directional or non-directional);
- Fast and delayed TC trip elements for phase and earth fault;
- 67 types of built-in TC Curves (IEC, ANSI, Recloser curves) and 4 Customized TC Curves;
- Definite time over-current element;
- Definite time HCT (High Current Trip);
- Negative sequence over-current protection;
- Earth fault detection Directional or Non directional;
- SEF (Sensitive earth fault) detection 3lo;
- 3lo Cos detection active earth fault detection;
- Intermittent earth fault protection (>150µs min peak);
- Adjustable protection zone ±30 90°;
- Cold load protection (pickup adjustment);
- Magnetizing inrush restraints;
- Sequence coordination;
- Open line detection;
- Phase synchronisation fail detection;
- Over voltage, under voltage, under /over frequency;
- Auto reclosing (up to 4 shots) Operated;
- Auto sectionalizing;
- 4 setting groups, automatic setting group change depending on power flow;
- Protection fault simulation;

#### **Communication functions:**

- DNP3.0 Subset level 3 serial, DNP over TCP/IP;
- IEC60870-5-101 serial, IEC60870-5-104 TCP/IP;
- MODBUS RTU serial, MODBUS over TCP/IP;
- IEC 61850 över TCP/IP\*;
- Index mapping & class assignment;
- SMS to Cell phone;
- Built in protocol monitor;
- Built in SCADA master simulator;
- IRIG-B external synchronization time\*;
- PRP (Parallel Redundancy Protocol), HSR (Highly Seamless Redundancy) IEC 62439-3\*;
- Dual IP fiber or TCP connection\*;

#### Event / Fault log:

- SOEs are stored on non-volatile memory with 1ms time-stamp;
- Event history buffers are categorized by group;
- I/O Events, Function Events, System Events;
- Fault current Events;
- PQM Events;
- Demand I,P,Q;
- Daily Max. I,P,Q;
- Counter: Switch open, Fault, Restart;

#### Fault waveform recording:

- 8 faults, 6 PQM waveforms can be stored on non-volatile memory;
- 1 Manual triggered waveform;
- 128 samples/cycle, 20 cycles;
- Waveforms are stored as COMTRADE file format through PC maintenance software;
- Memory size: 2 Mbytes;

#### **Metering functions:**

- 128 Samples per cycle;(50Hz = 6400 times per second);
- Galvanic isolation through Aux. CT & Aux. PT;
- Secondary of 1000:1 CT ~ 12.5A > 12.5kA in short circuit current;
- Up to 200% of rated input voltage;
- Currents (A,B,C,N), Voltages (A,B,C/R,S,T): RMS, Phasors, Sequence components, Harmonics;
- Power: Apparent (kVA), Active (kW), Reactive (kVar), Power factor;
- Energy: 4-quadrant metering, import / export active energy, inductive / capacitive reactive energy;
- Frequency;
- Demand Profile;
- Report value by dead band;

#### Fault waveform recording:

Optional software functions:

- IRIG-B external GPS timing protocol;
- IEC61850 communication protocol;
- PRP redundant communication protocol (requires 2 x LAN or 2 x Fiber ports);
- HSR redundant communication protocol (requires
   2 x LAN or 2 x Fiber ports);

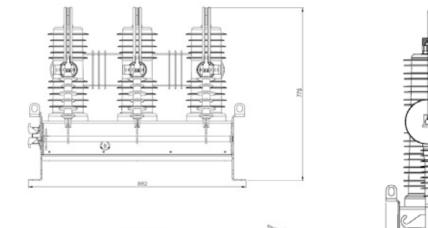
Optional communication boards:

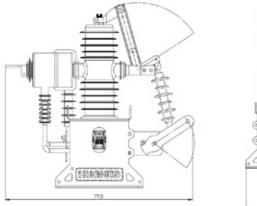
- 2 x 100Mbit LAN board;
- 1 x Fiber port;
- 2 x Fiber ports;

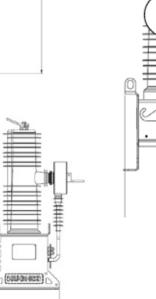


## DRAWINGS

## OVX120 / 121





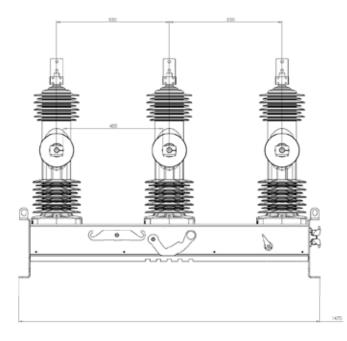


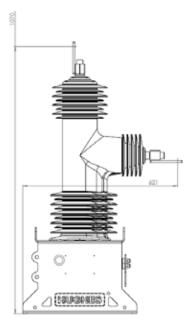
ø

ü

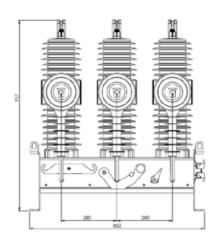
0


## OVX405

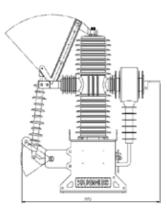


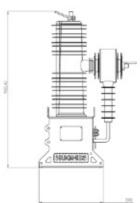


## OVX240 / 241



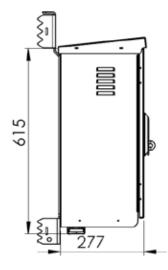


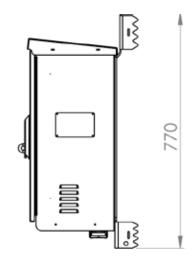




FTU










## INSTALLATIONS

## ACR120 / 240 SERIES




The ACR120/240 series of reclosers can be installed on one wooden or concrete pole.

The standard installation includes below elements in the following sequence:

- Voltage transformer (1)
- Vacuum circuit breaker (2)
- Interconnecting cable (3)
- Recloser control cabinet (4)

#### ACR405 SERIES



The ACR405 model of reclosers can be installed on one wooden or concrete pole or between 2 poles.

The standard installation is the same as for ACR120/240 series of reclosers.

Another option is for the ACR405 to be installed as one of the blocks of a switchgear scheme.

The installation includes below elements in the following sequence:

- Voltage transformer (1)
- Vacuum circuit breaker (2)
- Recloser control cabinet (3)



## ADDITIONAL ACCESSORIES

## NEW! FOR FTU RECLOSER CONTROL CABINET GROUNDING SYSTEM CABLE THEFT ALARM

Grounding system cable theft alarm is an optional accessory that notifies SCADA system if the grounding system is missing or damaged.

It is installed inside a control cabinet and is suitable for all Hughes pole mounted products, such as:

- motor drives;
- overhead line and kiosk reclosers' protection relay cabinets;
- control cabinets for sectionalizers;
- control cabinets for vacuum circuit breakers or load break switches.






Installation in the motor drive cabinet

## INDICATORS AND BUTTONS

When a ground wire of a control cabinet is cut, the red LED button is activated, and an immediate notification is sent to a SCADA system.

- The accessory has 3 indicators and one test button:
- POWER on with a constant blue LED indicator;
- OK with green LED displaying that ground system is normal;
- ALARM with red LED displaying that the ground wire is cut;
- Test button for testing the operation of the device;



## PURPOSES

The alarm is in high demand in regions with a big number of copper cable thefts. The theft alarm purposes are:

- to receive immediate notification that the grounding system is missing;
- to help to prevent big electrical hazardous risks for the operator or public;
- to avoid receiving false measuring information from the remote device;
- to make it possible to repair the grounding system in the shortest time;



## ADDITIONAL ACCESSORIES

## FOR FTU RECLOSER CONTROL CABINET AND OVX VACUUM CIRCUIT BREAKER



FTU mounting bracket



Multicore interconnection cable for OVX and FTU recloser control



OVX mounting bracket



Phase to phase connected, epoxy insulated voltage transformer 11/0.11kV



Phase to phase connected, epoxy insulated voltage transformer 24/0.11kV



Phase to phase connected, epoxy insulated voltage transformer 33/0.11kV



Phase to ground connected, epoxy insulated voltage transformer 19/0.11kV



Drop out fuses, silicone insulated, 15kV 3A



Drop out fuses, silicone insulated, 38kV 3A



Surge arresters silicone insulated, 22kV



Surge arresters silicone insulated, 33kV



Modem – Router G100





Standard lead acid AGM type battery 12 V 20 AH;

Modem – Router G200





Pole mounted bracket for antenna



Surge arresters for antenna N-N connectors



Antenna cable (3) 8M RG-213 N-N professional connectors;



Li-lon batteries for hot climate with LiFePO\_4 chemical system 12.8V 20 AH  $\,$ 



## TECHNICAL DATA

CHARACTERISTICS	FTU recloser control cabinet		
Dimensions (LxWxH), mm	403 x 293 x 630		
Weight, kg	45 (including batteries)		
Operating temperature, °C	-50 +60 Optional -10+80		
Enclosure	IP55-65, non-magnetic stainless steel, optional painted in RAL or ANSI colour		
Climate system	35 W PTC element		
Thermostat, °C	on at 5°C off at 15°C		
Operation voltage	90– 250VAC 240 W, temperature compensation;		
Batteries	2 x 12 V 22 Ah AGM Lead cell		
Battery optional	2 x 12.8 V, 22 AH Li-Ion		
Control interface	Parallel - Modbus		
Signalling protocols, serial	IEC 60870-5-101, DNP3, Modbus RTU		
Signalling protocols, IP	IEC 60870-5-104, DNP3, Modbus		
Signaling protocols, optional	IEC 61850		
GPS timing protocol	IRIG-B		
Communication interface	1 x RS-232/485, 1 x RS-232, 1 x 10/100Mbit TP(Ethernet), GSM/4G		
Sensor input	2 x 4-20 mA		
Optional communication board	2 x 100Mbit TCP or 2 x Fibre		
Optional communication system	HSR and PRP Redundancy protocols		
Tests	<ul> <li>EN 60068-2-1</li> <li>EN 60068-2-2</li> <li>EN 60068-2-30</li> <li>EN 60068-2-52</li> <li>EN 60068-2-78</li> <li>EN 62271-102 6.103</li> <li>EN 62271-102 6.104</li> <li>EN 62271-102 6.105</li> <li>EN 60265</li> </ul>		

CHARACTERISTICS	OVX120 / 121 for 6/15kV	OVX240 / 241 for 22/27kV	OVX405 for 33/40kV
Dimensions LxWxH, mm	882x793x775 / 872x370x902	882x772x957 / 872x370x900	1470x621x1070
Mass (weight) without air break switch, kg (lbs)	75 (165) / 75 (165)	101 (222) / 101 (222)	155 (342)
Mass (weight) with disconnector, kg (lbs)	98 (216) / NA	125 (275) / NA	NA
Operating temperature, °C	-45 - +70 / -45 - +70	-45 - +70 / -45 - +70	-45 - +70
Humidity	100% at 25C / 100% at 25C	100% at 25C / 100% at 25C	100% at 25C / 100% at 25C
Enclosure	IP55-65, non-magnetic stain- less steel, optional painted in RAL or ANSI colour	IP55-65, non-magnetic stain- less steel, optional painted in RAL or ANSI colour	IP55-65, non-magnetic stainless steel, optional painted in RAL or ANSI colour
Bushing type	Epoxy core with silicone surface	Epoxy core with silicone surface	Hydrophobic Cycloaliphatic Epoxy (HCEP)
Phase to phase distance, mm	280 /280	280 / 280	550
Creep distance to ground (airbreak switch isolator), mm	400	725	
Creep distance to ground (interruptor isolator), mm	460 / 1090	960 / 1090	1310
Max installation altitude at rated BIL, m	3000 / 3000	3000 / 3000	3000
Rated operation voltage, VDC	24-48-110	24-48-110	24-48-110
Rated maximum voltage, kV	12 / 15	24 / 27	38 / 40
Rated basic impulse level, P>P, kV	85 / 85	145 / 145	185
Rated basic impulse level, P>E, kV	75 / 75	125 /125	170
Power frequency withstand, Dry, kV	60 / 60	60 / 60	70
Power frequency withstand, Wet, kV	45 / 45	50 / 50	60
Rated continuous current, A	630 / 1250	630 / 1250	1200
Rated fault peak current, kA	50 / 50	50 / 50	42
Rated fault breaking current, kA	20 / 20	20 / 20	16
Cable charging current, A	20 / 40	20 / 40	40
Line charging current, A	5/10	5 / 10	5
Rated fault duration time, s	3/3	3/3	3
Contact resistance, VCB, $\mu\Omega$	< 35 / <35	< 35 / <35	< 40
Contact resistance, ABI, $\mu\Omega$	< 60	< 60	
Network frequency, Hz	50/60 / 50/60	50/60 / 50/60	50/60 / 50/60
Design min mechanical/electrical	20.000 / 20.000	20.000 / 20.000	20.000 / 20.000
Rated power, W	40 / 40	40 / 40	40
Design specification	IEC 62271-100	IEC 62271-100	IEC 62271-100
Marking specification	IEEE std C37.60	IEEE std C37.60	IEEE std C37.60
Operation sequence, no charge	25ms trip - 50ms close - 25ms trip	25ms trip - 50ms close - 25ms trip	25ms trip - 50ms close - 25ms trip





Hughes Power System is a Swedish manufacturer of environmentally friendly equipment for electrification and automation of mass transport and electrical distribution systems. Very high quality standards together with innovative approach result in an advanced range of products, aiming to improve network quality by minimizing the number and duration of faults.

The majority of Hughes Power System's products are designed and built in Sweden.

www.hughespowersystem.com

As standards, specifications and designs change from time to time, please ask for confirmation of the information given in this publication

